# B9136 / B9125 / B9110 / B9100 Copier/Printer

More beautiful, more powerful. Evolving monochrome on-demand printing with proven technologies.





# Advanced print quality, productivity and finishing process give strong support for monochrome POD\* business.

\* Print On Demand: To print the quantity you need, when you need it.

- No.1 market share for 5 consecutive years in mono production products.\*1
- (IDC, 2012 2016, World Wide Monochrome Laser cut sheet products, 91ppm+)
- Outstanding print speed of 136 ppm\*2.
- High Capacity Feeders and High Capacity Stacker make continuous mass printing possible.
- Offering the latest finisher lineup. Cover insertion, three-sided trim, and saddle stitched booklet with square fold supported.
- Simple Image Quality Adjustment (SIQA) makes alignment adjustment easy.
- Equipped with various copy and scan functions useful for office operation.
- Possible to register optimal print settings for each paper type.

\*1: Worldwide Hardcopy Peripherals Tracker 2017Q3 Monochrome Laser, A3, Cut sheet, Monochrome Laser 91+ppm, Light Production, Mid Production, Production Share by Company. \*2: For B9136 Copier/Printer with A4 LEF. 125 ppm for B9125 Copier/Printer, 110 ppm for B9110 Copier/Printer, and 100 ppm for B9100 Copier/Printer.



# Productivity & Stability

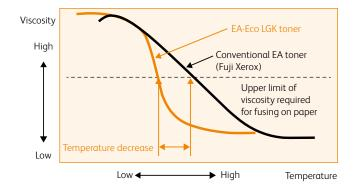
# On-demand press with high productivity and stability.

#### TECHNOLOGIES SUPPORTING HIGH-SPEED PRINTING

High-speed continuous printing of 136 ppm<sup>\*1</sup> has been realised for both 1-sided and 2-sided printing.

Reliable fusing on paper transported in high-speed is now possible with EA-Eco LGK<sup>\*2</sup> toner that allows fusing at lower temperature than existing models and a roll type fusing unit providing constant heat supply.

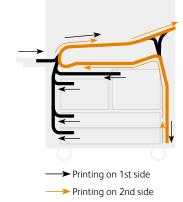
\*1: For B9136 Copier/Printer with A4 LEF on continuous printing of the same original document. \*2: EA: Emulsion Aggregation LGK: Low Gloss Kuro (Black)



#### STABLE PAPER TRANSPORT

Wide turning angles in paper path provide stable and speedy paper transport. This device has a good resistance against paper jam by adopting vertical paper inversion mechanism for 2 sided printing to reduce curves in the paper path.

In addition, there is less impact caused by heat generated by fused paper on the transfer mechanism and it hardly causes troubles with paper path and image quality.



#### CONTINUOUS MASS PRINTING ENABLED

You can enjoy seamless operation at continuous mass printing as cartridge replacement and paper refill can be done while printing is in progress. A single high capacity toner cartridge can yield approximately 71500 pages\* for printing.

\* A4 LEF size, area coverage 6% at continuous printing. Reference of Fuji Xerox test criteria.



### Quality

### Exceptionally beautiful, high quality printing.

#### HIGH RESOLUTION PRINTING OF 2400 × 2400 DPI

The heart of the printer, ROS<sup>\*1</sup>, uses VCSEL<sup>\*2</sup> as a light source. It enables printing at 2400 × 2400 dpi high resolution by drawing images simultaneously with 32 laser beams.

\*1: Raster Output Scanner \*2: Vertical Cavity Surface Emitting Laser

### **EA-ECO LGK\* TONER FOR HIGH IMAGE QUALITY**

EA-Eco LGK toner with extremely small particle size of 6.5 microns allows reproduction of photograph gradation in a smooth and beautiful way, density uniformity in figures, and small text clearly. It also produces easy-to-read printed text with less glare which is also easy on your eyes.

\* EA: Emulsion Aggregation LGK: Low Gloss Kuro (Black)

#### TRANSFER UNIT WITH HIGH IMAGE OUALITY DESIGN

The design of the driver mechanism of the transfer belt and the introduction of a large diameter driving/transfer rolls ensure stability in paper transport speed in the transfer process\*. This provides a consistent paper transport speed for paper ranging from light to stiff paper. Also, optimal toner can be transferred on paper from lightweight to heavyweight at all time with a mechanism automatically adjusting contact pressure between the transfer belt and photoreceptor drum, giving high image quality and sharper text. \* The process that transfers toner on paper from the photoreceptor to form images.

#### **ULTRA HIGH PRECISION REGISTRATION - IRECT\***

This digital image registration control technology "IReCT\*" precisely measures the position of sheets running in high-speed and realises real time correction to misregistration of printing images and distortion on each sheet with ultra high precision registration, which cannot be achieved by mechanical correction technology alone.

\* Image Registration Control Technology

#### MAINTAIN PRINTING QUALITY WITH EASY ADJUSTMENT

Simple Image Quality Adjustment (SIQA), which realises simple alignment adjustments has been installed. For optimal adjustment, you can just print and scan the calibration chart. It ensures consistent printing quality with properly adjusted print position, perpendicularity, skew and magnification on both the front and back sides.

#### **MORE SCREEN CHOICES**

Various screen settings\*1 including FM screen that suppresses moire\*2 are now available

- \*1: PCL Driver: 6 screens, PostScript® Driver: 12 screens, Print Server driver: 10 screens
- \*2: A phenomenon in which streaks not existing on the original appear when repeatedly printing patterns at regular intervals.



(8 pt character)

(FM Screen)

#### IMAGE ENHANCEMENT IN A MORE BEAUTIFUL WAY

Higher image quality has been implemented with "Edge Enhancement" that fixes jaggedness on the edge of thin line and text outline and "Adjust Invert Text/Line Weight" that fixes thickened/blurred text.

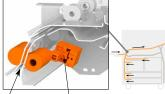
Adjust Invert Text/Line Weight is ON



Note: Default setting: OFF

#### NO MORE MISSING, DUPLICATED, AND MIXED BLANK PAGES

The multifeed detection sensor monitors the paper flow to prevent the feeding of multiple sheets of paper. If a multifeed is detected, printing is interrupted to prevent blank page insertion.



Paper transport Multifeed detection sens

Monitors paper thickness

Note: The multifeed detection feature is not available on B9100 Copier/Printer

### Versatility

# A wider range of media types and finishes.

#### MEDIA HANDLING CAPABILITIES

This device can handle a wide range of paper weights from lightweight paper of 52 gsm to heavyweight paper of 350 gsm. The upper limit of heavyweight paper has been extended thanks to the review of the paper path design, and employing the control mechanism that automatically switches fusing roll pressure between two levels. Not only that, it allows fine control to extend the support range of coated paper and specialty paper<sup>\*1</sup>. Paper sizes ranging from A6 to 330.2 × 488 mm are available. Full-bleed printing on SRA3 (320 × 450 mm) is also possible and it is useful to create brochures or leaflets that need to have bleed. Further, banner printing on long paper of up to 660.4 mm is now available.<sup>\*2</sup> This is useful to create booklet covers that require larger paper.

\*1: Please contact our sales representative for inquiries about capability with specialty paper. \*2: When using long paper, High Capacity Feeder C4-DS is required for paper feed, and High

Capacity Stacker A1, Finisher D6, or Finisher D6 with Booklet Maker is required for paper output. Note: Performance is not auaranteed for all paper media. Contact our sales representative for

available paper types.

#### FLEXIBLE FEEDING AND FINISHING OPTIONS

These options make it possible to build flexible printing systems suited to every printing operation.

Note: The photo shows Finisher D6 with Booklet Maker 7. SquareFold® Trimmer D1 (8) cannot be connected to Finisher D6 6.

#### **Feeding options**

Up to a total of 8050 sheets can be loaded. You can enjoy long-time seamless operation at continuous mass printing with less paper refill frequency.

-		_	
	_	.	
		r I	
		1. I.	
	_	.	
		<u>.</u>	
		11	

High Capacity Feeder C1-D1\*1 High Capacity Feeder C1-D2\*2 \*1: For B9125 / B9110 / B9100 Copier/Printer \*2: For B9136 Copier/Printer Maximum A4 x 2 trays 2000 sheets x 2 trays

-	E	

Oversized High-Capacity Feeder Maximum A3, 330.2 x 488 mm 2000 sheets x 1 tray Air assist

	-
 	_

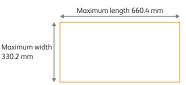
High Capacity Feeder C4-DS Maximum A3, 330.2 x 488 mm 2000 sheets x 2 trays Air assist

#### Supported models

	B9136 Copier/ Printer	B9125 Copier/ Printer	B9110 Copier/ Printer	B9100 Copier/ Printer
High Capacity Feeder C1-D1		•	•	
High Capacity Feeder C1-D2	•			
Oversized High- Capacity Feeder		•	•	•
High Capacity Feeder C4-DS	•		•	

#### PRINTING WITH RIGHT SETTINGS FOR EACH MEDIA TYPE

A maximum of 40 paper types can be registered with "Custom Paper Settings". It allows configuration settings such as alignment, fold position, fusing temperature according to paper to be used and produce printout with high image quality.





**6**Finisher D6

-Face trim

\*3: Optional.

Face trim

-Square fold

-100-sheet stapling with auto staple cutting

-2-hole/4-hole punch\*3, 2-hole/3-hole punch\*3

-100-sheet stapling with auto staple cutting

-2-hole/4-hole punch\*3, 2-hole/3-hole punch\*3

\*1: Necessary for connecting High Capacity Stacker A1.

\*4: Available only with Finisher D6 with Booklet Maker.

Finisher D6 with Booklet Maker

SquareFold<sup>®</sup> Trimmer D1\*2\*4

\*2: Not available on B9100 Copier/Printer.

Two-sided trim

Crease

\*5: Optional products for B9100 Copier/Printer.

-Saddle stitch/Single fold

**9**Simple Catch Tray\*<sup>5</sup>

Offset Catch Tray\*5

#### **Finishing options**

- Expanded applications with combined options.
- Interface Decurler Module D1\*1
  -Real-time paper curl correction

Inserter D1

-Cover/sheet insertion

High Capacity Stacker A1\*2
-5000-sheet offset-stacking for mass printing
-Stacker cart

Crease/Two-sided Trimmer D2\*2 -Two-sided trim -Crease

SFolder Unit CD2

Z fold half sheet

### A variety of finishing features



Continuous mass printing enabled

Z fold

C fold

High Capacity Stacker A1 can accommodate up to 5000 sheets. The printed sheets are directly delivered to the stacker cart (carriage). It is useful when carrying large volumes of printouts to off-line post-processing devices.

Square fold

# Image Processing

# Fuji Xerox developed print server with high resolution and fast processing.

#### PRINT SERVER WITH HIGH IMAGE QUALITY AND HIGH-SPEED

The GX Print Server with 64-bit architecture delivers high speed RIP and high image quality, achieved through the latest hardware and image processing technologies cultivated in the development of colour production printers.





#### IMAGE DATA PROCESSING MAXIMISING PRINT ENGINE PERFORMANCE

High quality image data can be generated with RIP processing of 600 x 600 dpi and 8 bit (256 gradation levels) on the Print Server. In addition, high resolution and smooth screen image of 2400 x 2400 dpi can be generated on the device with Fuji Xerox unique HQ digital screen technology (MACS\*) employed. These data processing technologies have realised high image quality brought from the maximisation of the print engine performance.

\* Micro Accurate Control Screen.

#### SUPPORTING APPE\* PERFECT FOR PDF OUTPUT

APPE directly rips PDF data. Even a PDF file with transparency or layers can be processed as it is and faster and high quality output is possible. Blur, drop shadow and glow effect can be used with ease.

\* Adobe® PDF Print Engine Note: APPE is available for jobs in PDF and JDF formats.

### PRINT SERVER EQUIPPED WITH HIGH-SPEED TECHNOLOGIES

#### • Faster processing with less data volume

Fuji Xerox's unique intermediate data format streamlines RIP processing with high image quality. In the conventional RIP processing, calculation takes a long time due to large data volume. However, this new RIP processing automatically identifies objects including text and image and processes them in the format in which data volume is less. It greatly reduces the processing time without degrading image quality.

#### • High-speed serial transmission

The print server sends huge raster data to the printer with a wideband transmission of 4.25 Gbps. It ensures high reliability by automatically detecting and correcting errors.

#### **ON-DEMAND PRINT**

This feature allows you to print documents in an easy way when necessary as print information including paper type, 1-sided/2-sided, stapling is saved along with print data.

#### FLEXIBLY MEETING VARIOUS PREPRESS NEEDS

FreeFlow Makeready<sup>®</sup>, software which streamlines prepress operations allows you to construct a digital printing system to handle both digital and paper document entries. This system makes it possible to use a wide range of editing functions such as imposition and labeling while checking page layout.

Note: Optional software FreeFlow Makeready® is required.

#### HIGH-SPEED, LARGE VOLUME PRINTING OF VARIABLE DATA

High-speed, large volume printing of personally customised documents: direct mails, bills, usage details statements, etc. is enabled. It meets the business needs of One to One marketing which captures diversifying customers' individual needs. With industry standard PPML<sup>\*1</sup>, PDF/VT-1, and PDF/VT-2, languages for variable data printing and Fuji Xerox unique language VIPP<sup>\*2</sup> are supported to establish extended variable printing systems.

\*1: PPML: Personalized Print Markup Language

\*2: VIPP: Variable Information Production Printware Optional software FreeFlow® VI Compose is required

### BUILDING JDF WORKFLOW

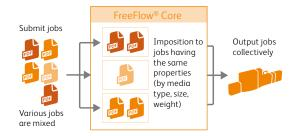
JDF<sup>\*1</sup>, which is the standard in the printing industry is supported. Linking with integrated workflow systems for printing operation<sup>\*2</sup>, you can build a hybrid workflow with offset printing device and digital printer.

\*1: JDF: Job Definition Format

\*2: Linked with "FUJIFILM WORKFLOW XMF" of Fujifilm Corporation and "EQUIOS" and "Trueflow SE" of SCREEN Graphic Solutions Co., Ltd.

#### STREAMLINED PRINT WORKFLOW

The efficiency of printing operation can be improved by grouping jobs having the same properties. It brings improved productivity and shorter turnaround with short-run printing of a wide variety of contents.



Note: Optional software FreeFlow® Core is required.

#### STREAMLINED BOOKLET MAKING LINKING WITH OFF-LINE POST-PROCESSOR

The efficiency of booklet making operation can be improved by using barcodes for post-processor.



Note: Optional software FreeFlow® Core is required.

# Various features for office needs.

#### DUPLEX AUTOMATIC DOCUMENT FEEDER

It scans the front and back sides of the original simultaneously. Scan functions make it possible to read documents in high-speed of 135 ppm for 1 sided and 270 ppm\* for 2 sided.

	1 sided	2 sided
Scan job*	135 ppm (Colour/BW)	270 ppm (Colour/BW)
Copy job	100 ppm (BW)	

\* Fuji Xerox Standard scan sheet (A4 LEF), 200 dpi, to Folder

#### SERVER-LESS ON-DEMAND PRINTING

Even if the device you selected for output is occupied, you can print your documents from another available device on the network.

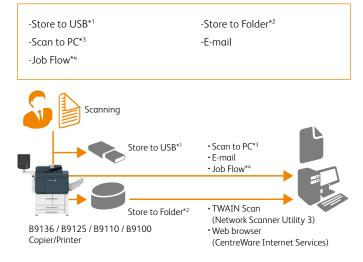




Note: Optional Server-less On-demand print and Embedded IC Card Reader A or Embedded IC Card Reader B are required. Use Multi-model Print Driver 2.

#### A WIDE VARIETY OF SCAN FUNCTIONS

The following useful scan functions are available.



\*1: Optional USB Hub and USB Memory Kit are required.

- \*2: Scanned files are stored to Folders on the device. To store them to PC, use web browsers, Stored File Manager 3 belonging to Network Scanner Utility 3, or TWAIN compliant applications.
- \*3: Scanned files are sent and stored to PC folders via FTP transfer or SMB.
- \*4: Scanned files are sent to defined destinations. You need to create a job flow in advance in which distribution destinations are specified.

### Security & Management

# Reliable maintenance support and security management.

#### **REMOTE SERVICE**

Preventive maintenance

Check-up and parts replacement can be performed at the perfect time by analysing the system log, and it prevents troubles.

Swift trouble resolution

If a problem occurs, Fuji Xerox service engineer will remotely analyse the system log and provide technical supports to solve the problem in a short time period. In addition, Fuji Xerox operator assists the troubled customer by sharing the print server screen remotely to solve the problem.

Note: You need to apply for Remote Service (free) to use it.

#### SECURITY SUPPORT FOR PRINT DATA

Important print data provided by customers can be protected from data breaches by completely erasing<sup>\*1</sup> deleted data remaining in the print server so that the data cannot be recovered even with data recovery software. Besides, data in the printer can be encrypted<sup>\*1</sup> or completely deleted<sup>\*2</sup> to prevent unauthorised access.

\*1: Default setting: OFF \*2: Optional.

#### AUTHENTICATION

Authentication features prevent unauthorised use of the device for security. Authentication operations can be performed at the device control panel or with a smart card\*. User information can be saved and managed on the device or remote authentication server such as Active Directory<sup>®</sup>.

\* Optional Embedded IC Card Reader A or Embedded IC Card Reader B is required.

#### SERVER-LESS AUTHENTICATION

When using authentication features without setting up an authentication server, it is troublesome and hard to manage with many devices as user information needs to be registered with each device. The "Server-less Authentication" feature allows authentication operations on any device as devices automatically synchronise user information. Note: This feature is available when the print server is not connected. Optional.

# Copy On Demand

### On-demand printing of copy document

#### EASY REPRINTING OF COPY DOCUMENTS

This feature stores copy documents in the [Copy & Print Jobs] Folder of the device. You can print them as many times as you wish without scanning documents each time. Besides edit operations such as duplication of document data, change of copy settings, document merge like insertion and re-saving are available.

Note: "Back-Up Tool for restored document" is provided on the Fuji Xerox website. "Migration Tool for Restored Document" is also available for exporting documents in the boxes of conventional D136 / D125 / D110 / D95 Series to these new models.

#### B9136 / B9125 / B9110 / B9100 Copier/Printer Functions & Specifications

#### **Basic Specifications / Print Function**

		Description				
Item		B9136 Copier/Printer	B9125 Copier/Printer	B9110 Copier/Printer	B9100 Copier/Printer	
Printing Resolution		2400×2400 dpi				
Continuous	A4	136 ppm	125 ppm	110 ppm	100 ppm	
Print Speed*1	A3	68 ppm	62 ppm	55 ppm	50 ppm	
Tray 1, 2		Standard Size: M	ax A4, Min JIS B5			
Paper Size*2	Tray 3, 4	Standard Size: Max A3, SRA3 (320×450 mm), Min A5 Custom Size: 139.7×182 mm to 330.2×488 mm				
	Bypass Tray* <sup>3</sup>	Standard Size: Max A3, SRA3 (320×450 mm), Min A6 Custom Size: 100×148 mm to 330.2×488 mm				
Paper Weight	Tray 1, 2, 3, 4	52 to 216 gsm				
Paper weight	Bypass Tray* <sup>3</sup>	52 to 350 gsm				
	Standard	4050 sheets (1100 sheets+1600 sheets+550 sheets×2-tray+Bypass Tray 250 sheets)				
Paper Tray Capacity*"	Optional	High Capacity Feeder C1-D2: 2000 sheets×2 High Capacity Feeder C4-DS: 2000 sheets×2	High Capacity Fe 2000 sheets ×2 Oversized High-C 2000 sheets×1 High Capacity Fe 2000 sheets×2	apacity Feeder:	High Capacity Feeder C1-D1: 2000 sheets ×2 Oversized High Capacity Feede 2000 sheets×1	
	Max	8050 sheets [Standard+ High Capacity Feeder C1-D2 or High Capacity Feeder C4-DS]	8050 sheets [Standard+ High C1-D1 or High Co C4-DS]		8050 sheets [Standard+ High Capacity Feeder C1-D1]	
Output Tray Capacity		Depends on the spec. of output option				
Power Supply		AC200-240 V+/-10 %, 15 A, 50/60 Hz common				
Maximum Pow	er Consumption	3.6 kW				
Dimensions*5		W 1269×D 804×	H 1477 mm			
Weight*6		265 kg				

\*1: Pint speed may be reduced depending on conditions of output data and other reasons. \*2: Image loss width (326x486 mm or smaller paper) : PCL Print Driver (Margins: Standard) 4:1 mm for all edges, GX Print Server 3.0 mm for all edges \*3: When High Capacity Feeder C4-DS is not connected. \*4: 80 gsm paper. \*5: Main unit only. Excludes output tray. Bypass Tray is closed. Includes operation panel. \*6: Excludes toner cartridge.

#### Internal Controller

Item		Description	
Туре		Internal	
Continuous Print Speed		Depends on the Basic Specifications / Print Function	
Printing Resolution		[PCL Driver] Standard: 2400×2400 dpi, High Resolution: 2400×2400 dpi [Adobe <sup>®</sup> PostScript <sup>®</sup> 3 <sup>™</sup> Driver] Standard: 2400×2400 dpi, High Resolution: 2400×2400 dpi	
Page Descript	ion Language	PCL, Adobe <sup>®</sup> PostScript <sup>®</sup> 3™	
Page Description Language			
	Standard	macOS 10.13 / 10.12, OS X 10.11 / 10.10 / 10.9 / 10.8 Ethernet 1000BASE-T / 100BASE-TX / 10BASE-T×1, USB2.0×1	
Interface	Optional	[Secondary Ethernet] Ethernet 1000BASE-T / 100BASE-TX / 10BASE-T×1	

#### Scan Function

Item	Description
Scan Resolution	600×600 dpi, 400×400 dpi, 300×300 dpi, 200×200 dpi
Scan Speed	Same as the "Scan Speed" for the Duplex Automatic Document Feeder
Scanning Method	Store to folder (TWAIN interface support), Scan to PC, Scan to e-mail

#### **Copy Function**

Item	Description
Scan Resolution	600×600 dpi
Printing Resolution	600×600 dpi, Equivalent to 2400×2400 dpi* <sup>1</sup>
First Copy Output Time	3.9 sec (A4)*2

\*1: When the Image Enhancement feature is enabled. \*2: When the original is set on the document glass and copies are output to the output tray of Finisher D6 or Finisher D6 with Booklet Maker.

#### Offset Catch Tray (Optional)

Item	Description
Paper Size	Standard Size: Max A3, SRA3 (320×450 mm), Min A6 Custom Size: 100×148 mm to 330.2×488 mm
Paper Weight	52 to 300 gsm
Paper Capacity*1	500 Sheets

Note: This is an option for B9100 Copier/Printer. \*1: 64 gsm paper.

#### Duplex Automatic Document Feeder

Item		Description
Original Size / Paper Weight		Max: A3, 11×17", Min: A6 <sup>*1</sup> 38 to 200 gsm (In Duplex: 50 to 200 gsm)
Capacity*2		250 sheets
	Сору	100 ppm (A4 LEF, 1 Sided)
Scan Speed	Scan	1 sided: 135 ppm, 2 sided: 270 ppm [Fuji Xerox Standard Paper (A4), 200 dpi, to Folder.]

\*1: 84×139.7 mm for custom size \*2: 64 gsm paper.

#### Print Server [GX Print Server for the B9 Series]

Item	Description
Туре	External
CPU	Intel <sup>®</sup> Core™ i3 6100 Processor 3.7 GHz
Storage device	Hard disk: 1 TB, DVD Multi drive
Memory capacity	16 GB (Max 16 GB)
Server Operation System	Windows <sup>®</sup> 10 IoT Enterprise (64 bit)
Page Description Language	Adobe <sup>®</sup> PostScript <sup>®</sup> 3 <sup>™</sup> , PDF/VT-1, PDF/VT-2, PPML, VIPP* <sup>1</sup>
Print Data Format	PS, PDF1.7, PDF/X-1a, PDF/X-3, PDF/X-4, PDF/X-5, EPS, TIFF, JPEG
Supported Operating System	Windows® 10 (32 bit), Windows® 10 (64 bit)           Windows® 8.1 (32 bit), Windows® 8.1 (64 bit)           Windows® 7 (32 bit) [Service Pack 1]           Windows Server® 2016 (64 bit), Windows Server® 2012 R2 (64 bit)           Windows Server® 2016 (64 bit), Windows Server® 2012 R2 (64 bit)           Windows Server® 2016 (64 bit) [Service Pack 1]           Windows Server® 2008 R2 (64 bit) [Service Pack 1]           Windows Server® 2008 (32 bit) [Service Pack 2]           Windows Server® 2008 (64 bit) [Service Pack 2]           Windows Server® 2008 (32 bit) [Service Pack 2]           Windows Server® 2008 (32 bit) [Service Pack 2]
Interface	Ethernet 1000BASE-T / 100BASE-TX / 10BASE-T×2, USB3.0×6, USB2.0×2
Network Protocol	TCP/IP (lpr / FTP / IPP* <sup>2</sup> / SMB / HTTP), AppleTalk* <sup>3</sup> , Bonjour
Power Supply	AC100-240 V +/-10 %, 2.5 A (100 V) / 1.1 A (240 V), 50/60 Hz common
Maximum Power Consumption	0.2 kW
Dimensions*4	W 135×D 300×H 315 mm
Weight*4	6.8 kg

\*1: Used with optional software FreeFlow<sup>®</sup> VI Compose. \*2: Used to work with FreeFlow<sup>®</sup> Digital Workflow Collection. \*3: AppleTalk is not supported by Mac OS X 10.6 or later. \*4: Print Server only. Excludes LCD monitor, keyboard, and mouse.

#### Finisher D6 / Finisher D6 with Booklet Maker (Optional)

Item		Description		
		Finisher D6	Finisher D6 with Booklet Maker	
	Output Tray	Sort / Stack		
Туре	Finishing Tray	Sort (Offset available) / Stack (Offset available)		
	Booklet Tray	-	Sort / Stack	
Dapor Sizo	Output Tray	Standard Size: Max A3, SRA3 (320×450 mm), Min A6 Custom Size: 100×148 mm to 330.2×660.4 mm		
Paper Size	Finishing Tray	Standard Size: Max A3, SRA3 (320×450 mm), Min A5 Custom Size: 148×148 mm to 330.2×488 mm		
D 147 - 14	Output Tray	52 to 350 gsm		
Paper Weight	Finishing Tray	52 to 350 gsm		
	Output Tray	500 Sheets (A4)		
Paper Capacity* <sup>1</sup>	Finishing Tray	[Without Stapling] A4: 3000 sheets JIS B4 or larger: 1500 sheets Mixed Size Stacking* <sup>2</sup> : 350 sheets [With Stapling] A4: 200 sets or 3000 sheets JIS B4 or larger: 100 sets or 1500 sheets	[Without Stapling] A4: 2000 sheets JIS B4 or larger: 1500 sheets Mixed Size Stacking <sup>22</sup> : 350 sheet [With Stapling] A4: 200 sets or 2000 sheets JIS B4 or larger: 100 sets or 150 sheets	
	Booklet Tray	-	20 sets*3	
	Capacity	100 sheets* <sup>4</sup> (90 gsm or less)		
Staple	Paper Size	Standard Size: Max A3, Min JIS B5 Custom Size: 182×148 mm to 297×431.8 mm		
	Paper Weight	52 to 300 gsm		
	Position	Single Stapling* <sup>5</sup> , Dual stapling		
	Number of Holes* <sup>7</sup>	2-hole / 4-hole punch or 2-hole / 3-hole punch (US Specifications)		
Punch* <sup>6</sup>	Paper Size	Standard Size: 2-hole punch: JIS B5, A4, JIS B4, A3 3-hole punch: JIS B5, A4, JIS B4, A3 4-hole punch: A4, A3 Custom Size: 2-hole punch: 254×182 mm to 297×431.8 mm 3-hole punch: 254×182 mm to 297×431.8 mm		
	Paper Weight	52 to 220 gsm		
	Capacity* <sup>8</sup>	-	Saddle Staple: 30 sheets, Single fold: 5 sheets	
Booklet Finishing	Paper Size		Standard Size: Max A3, SRA3 (320×450 mm), Min JIS B5 Custom Size: 182×257 mm to 330.2×488 mm	
	Paper Weight	-	52 to 300 gsm	
Power Supply		AC100-240 V +/- 10 %, 2.4-3.0 A (100 V) / 1.5-1.8 A (240 V), 50/60 Hz common		
Maximum Pow	er Consumption	300 W		
Dimensions		W 855×D 725×H 1200 mm	W 892×D 725×H 1200 mm	
Weight		85 kg	105 kg	

Stacker A1. \*1: 64 gm paper. \*2: When larger size sheets are stacked on top of smaller size sheets. \*3: Booklet tray capacity is 20 sets (16 sheets bind and below), 16 sets (17 to 20 sheets bind), 12 sets (21 to 25 sheets bind) and 10 sets (26 to 30 sheets bind). \*4: 65 sheets for sizes exceeding A4. \*5: One place rear angled stapling is supported on A4 and A3 only. \*6: Optional. \*7: The possible number of holes depends on the paper size. \*8: The capacity can decrease depending on type and weight of paper being used and other conditions.

### B9136 / B9125 / B9110 / B9100 Copier/Printer Functions & Specifications

#### Folder Unit CD2 (Optional)

Item		Description	
Z Fold Half	Paper Size	A3, JIS B4	
Sheet	Paper Weight	52 to 105 gsm	
	Paper Size	A4	
Tri-fold	Paper Weight	52 to 105 gsm	
	Paper Capacity*1	30 sheets	
Power Supply		AC100-240 V +/- 10 %, 0.8-1.0 A (100 V) / 0.5-0.6 A (240 V), 50/60 Hz common	
Maximum Power Consumption		100 W	
Dimensions		W 232×D 726×H 992 mm	
Weight		55 kg	

Note: This is an option for Finisher D6 and Finisher D6 with Booklet Maker. \*1: 64 gsm paper.

#### High Capacity Stacker A1 (Optional)

Item		Description	
	Output Tray	500 sheets	
Paper Capacity* <sup>1</sup> High Capacit Stacker - Stacker Cart		5000 sheets	
	Output Tray	Standard Size: Max A3, SRA3 (320×450 mm), Min A6 Custom Size: 100×148 mm to 330.2×660.4 mm	
Paper Size	High Capacity Stacker - Stacker Cart	Standard Size: Max A3, SRA3 (320×450 mm), Min JIS B5 Custom Size: 203×148 mm to 330.2×488 mm	
	Output Tray	52 to 350 gsm	
Paper Weight	High Capacity Stacker - Stacker Cart	52 to 350 gsm	
Power Supply		AC100-240 V +/- 10 %, 1.18-1.5 A (100 V) / 0.8-0.96 A (240 V), 50/60 Hz common	
Maximum Power Consumption		150 W	
Dimensions		W 800×D 725×H 1042 mm	
Weight		155 kg	

Note: This is an option for B9136 / B9125 / B9110 Copier/Printer. \*1: 64 asm paper

#### Crease/Two-sided Trimmer D2 (Optional)

Item		Description	
Two-sided Trim	Paper Size	Standard Size: Max A3, SRA3 (320×450 mm), Min A4 Custom Size: 194×210 mm to 330.2×488 mm	
	Paper Weight	52 to 350 gsm	
	Trim Dimensions	One side 6 to 25 mm	
	Paper Size	Standard Size: Max A3, SRA3 (320×450 mm), Min JIS B5 Custom Size: 182×210 mm to 330.2×488 mm	
Crease	Paper Weight	Saddle staple / Single fold: 52 to 350 gsm Single sheet with no folding: 157 to 350 gsm	
	Number of lines	1 to 5	
Power Supply		AC100-240 V +/- 10 %, 3.15-4.0 A (100 V) / 2.0-2.4 A (240 V), 50/60 Hz common	
Maximum Power Consumption		400 W	
Dimensions		W 605×D 725×H 992 mm	
Weight		128 kg	

Note: This is an option for Finisher D6 or Finisher D6 with Booklet Maker. This is an option for B9136 / B9125 / B9110 Copier/

#### Interface Decurler Module D1 (Optional)

Item	Description
Power Supply	AC100-240 V+/- 10 %, 1.97-2.5 A (100 V) / 1.0-1.2 A (240 V), 50/60 Hz common
Maximum Power Consumption	250 W
Dimensions	W 340×D 725×H 992 mm
Weight	40 kg
Note: This option is necessary for con	necting High Capacity Stacker A1. This is an option for B9136 / B9125 / B9110 Copier/

Printer

- To comply with paper weight specifications, it is recommended to use Fuji Xerox recommended paper. Document may not be printed correctly depending on usage conditions.
   Functional spare parts will be available for at least 7 years after the product is no longer manufactured.

#### Booklet Tray Capacity\*1 sets (21 to 25 sheets bind), 10 sets (26 to 30 sheets bind) Capacity\*2: Saddle Staple: 30 sheets, Single fold: 5 shee -

Item

Paper Size Paper Weight

SquareFold<sup>®</sup> Trimmer D1 (Optional)

Description

Face Trim	Trim Dimensions: 2 to 20 mm
Square Fold Capacity*2*3	30 sheets
Power Supply	AC100-240 V +/- 10 %, 0.63-0.8 A (100 V) / 0.4-0.48 A (240 V), 50/60 Hz common
Maximum Power Consumption	80 W
Dimensions	W 1066×D 725×H 552 mm
Weight	100 kg

Same as the paper size of the Finisher D6 Booklet Finishing

Same as the paper weight of the Finisher D6 Booklet Finishing 20 sets (16 sheets bind and below), 16 sets (17 to 20 sheets bind), 12

Note: This is an option for Finisher D6 with Booklet Maker. This is an option for B9136 / B9125 / B9110 Copier/Printer. \*1: Paper may not be accepted depending on paper type and other usage conditions. \*2: Square folding is not supported for Single folding and saddle stapling of less than 5 sheets. \*3: The capacity can decrease depending on type and weight of paper being used and other conditions.

#### Inserter D1 (Optional)

Item	Description	
Paper Size	Standard Size: Max A3, SRA3 (320×450 mm), Min A5 Custom Size: 182×148 mm to 330.2×488 mm	
Paper Weight	52 to 350 gsm	
Paper Capacity*1	250 sheets	
Power Supply	Supplied from the Interface Decurler Module D1, Finisher D6, or Finisher D6 with Booklet Maker	
Dimensions	W 700* <sup>2</sup> ×D 725×H 1235 mm	
Weight	45 kg	

Note: Initiale Do on Initiale Do with advance water is required by instead of a stream of the connecting initiale Do on Ini

#### High Capacity Feeder C1-D1 / High Capacity Feeder C1-D2 (Optional)

These	Description	
Item	High Capacity Feeder C1-D1*1	High Capacity Feeder C1-D2*2
Paper Size	A4, JIS B5	A4, JIS B5
Paper Weight	52 to 216 gsm	52 to 216 gsm
Feeding Capacity / Number of Tray* <sup>3</sup>	2000 sheets×2-tray	2000 sheets×2-tray
Dimensions	W 601×D 694×H 992 mm	W 601×D 694×H 992 mm
Weight	72 kg	72 kg

#### Oversized High-Capacity Feeder / High Capacity Feeder C4-DS (Optional)

Thomas	Description	
Item	Oversized High-Capacity Feeder*1	High Capacity Feeder C4-DS*2
Paper Size	Standard Size: Max A3, SRA3 (320×450 mm), Min JIS B5 Custom Size: 210×182 mm to 330.2×488 mm	[Tray 6 and 7] Standard Size: Max A3, SRA3 (320×450 mm), Min JIS B5 Custom Size: 182×182 mm to 330.2×488 mm [Bypass Tray*] Custom Size: 100×148 mm to 330.2×660.4 mm
Paper Weight	52 to 300 gsm	[Tray 6 and 7] 52 to 350 gsm [Bypass Tray* <sup>3</sup> ] 52 to 253 gsm
Feeding Capacity / Number of Tray*4	2000 sheets×1-tray	2000 sheets×2-tray
Power Supply	AC100-240 V+/-10 %, 3 A, 50/60 Hz common	AC100-240 V+/-10 %, 5 A, 50/60 Hz common
Maximum Power Consumption	300 W	500 W
Dimensions	W 1020×D 801×H 992 mm	W 1020×D 762×H 992 mm
Weight	111 kg	205 kg

This is an option for B9125 / B9110 / B9100 Copier/Printer. \*2: This is an option for B9136 / B9125 / B9110 Copier/Printer. \*3: Bypass Tray is detached from the printer and attached to High Capacity Feeder C4-DS. \*4: 80 gsm pape

All product names and company names mentioned in this brochure are trademarks or registered trademarks of their respective companies. The product specifications, appearance and other details in this brochure are subject to change without notice for improvements.

**Reproduction Prohibitions** Please note that reproduction of the following is prohibited by law : Domestic and foreign currencies, government-issued securities, and national bonds and local bond certificates. Unused postage stamps, post paintings, engravings, maps, cinematographic works, drawings, photographic works, etc.) is not permitted unless the reproduction is for the puntings, engravings, maps, cinematographic works, drawings, photographic works, etc.) is not permitted unless the reproduction is for the purpose of personal use, family use or other similar uses within a limited circle.







For Your Safety Before using the product, read the Instruction Manual carefully for proper use. Use the product with the power source and voltage specified. Be sure to establish ground connection. Otherwise electronic shock may result in the case of a failure or short circuit.

